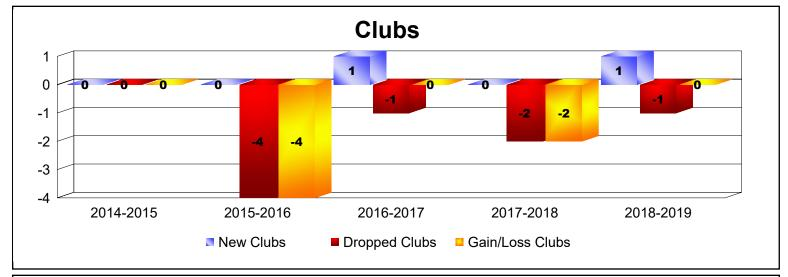
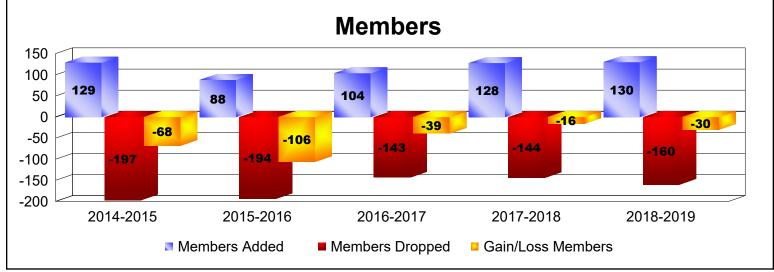
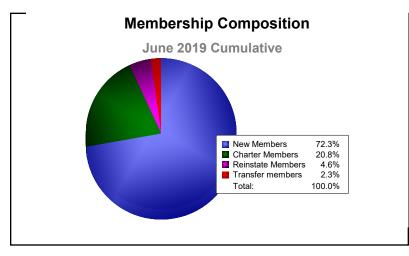
District 31 O

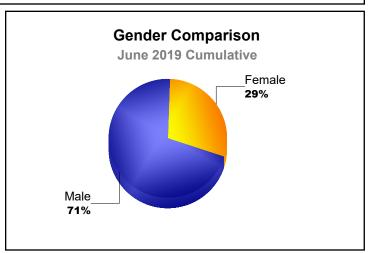
As of June 2019 Cumulative

Year	New Clubs	Dropped Clubs	Gain/ Loss Clubs	New Members	Charter Members	Reinstate Members	Transfer Members	Total Member Added	Total Members Dropped	Gain/ Loss Members
2014-2015	0	0	0	118	1	4	6	129	-197	-68
2015-2016	0	-4	-4	78	1	4	5	88	-194	-106
2016-2017	1	-1	0	68	20	1	15	104	-143	-39
2017-2018	0	-2	-2	109	3	4	12	128	-144	-16
2018-2019	1	-1	0	94	27	6	3	130	-160	-30
Average	0	-2	-1	93	10	4	8	116	-168	-52









MBR0065 Page 1 of 1 10/23/2019 1:29:20PM